

LA-UR-20-24315

Approved for public release; distribution is unlimited.

Title:	Los Alamos National Labortaory
Author(s):	Tate, Rae A.
Intended for:	Report

Issued: 2020-06-16

Disclaimer: Los Alamos National Laboratory, an affirmative action/equal opportunity employer, is operated by Triad National Security, LLC for the National Nuclear Security Administration of U.S. Department of Energy under contract 89233218CNA000001. By approving this article, the publisher recognizes that the U.S. Government retains nonexclusive, royalty-free license to publish or reproduce the published form of this contribution, or to allow others to do so, for U.S. Government purposes. Los Alamos National Laboratory requests that the publisher identify this article as work performed under the auspices of the U.S. Department of Energy. Los Alamos National Laboratory strongly supports academic freedom and a researcher's right to publish; as an institution, however, the Laboratory does not endorse the viewpoint of a publication or guarantee its technical correctness. technical correctness.

Los Alamos National Laboratory

Agenda

- Campus Master Planning
- Recap Project Prioritization (Functionality)

June 18, 2020



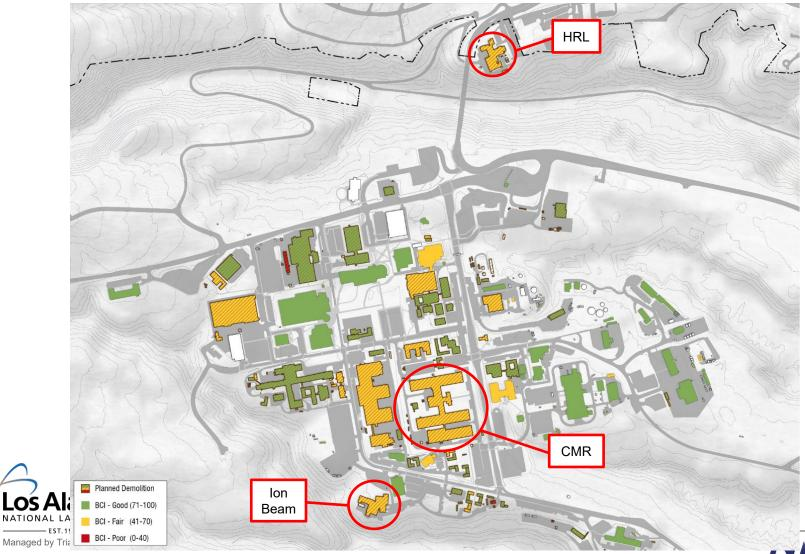


LANL Campus Master Planning

- Campus Master Plan (CMP) currently under development, completion anticipated in late FY21
 - Developing an interactive tool that will allow a user to select embedded, ordered layers of information including data sets, timeframes, and side-by-side comparisons
 - Area Development Plans will provide more detail for geographical areas or capabilities and feed into G2 and the MAP
- Multiple mission, infrastructure, and environmental data elements are being analyzed to help determine the long-term end state
 - Mission gaps, land use, buildable area, utilities, potential release sites, archeological, T&E, etc.
 - BUILDER BCI, ERI, and MDI are included in the analysis



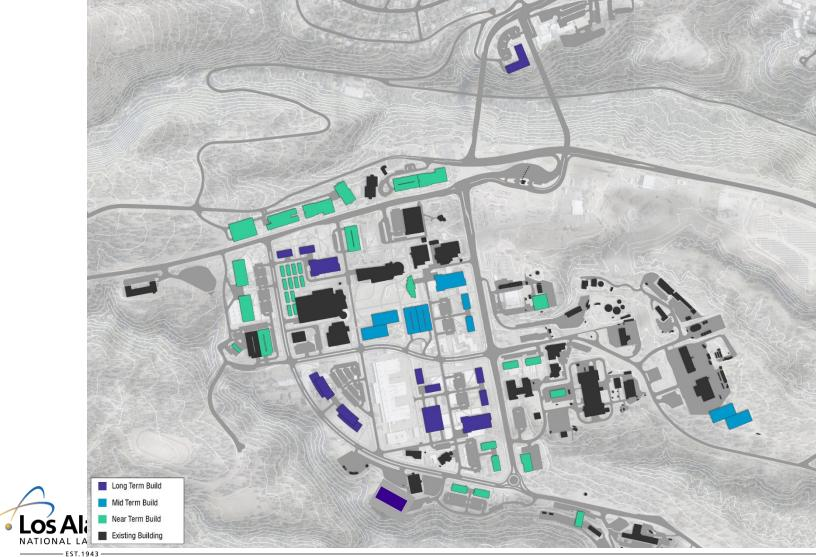
CMP Overlay of BUILDER BCI and Planned Disposition in TA-03



۲



TA-03 Long Term Plan





Disposition of High ERI Assets is On Track

Property ID	Name	ERI	Total GSF*	Demo Status
18-0032 18-0116	Critical Assembly Bldgs (Casa 2 and 3)	NA	9,293	Demolished FY17
03-0035	Press Bldg	NA	15,073	Demolished FY17 (Indirect)
46-0088	Icons Lab	NA	4,558	Demolished FY18 (Indirect)
03-0016	Ion Beam	100	56,259	Risk mitigation funded FY20, Earliest Start FY29
46-0001	Lab/Office Bldg	100	29,069	Demolished FY19
16-0306	Plastics Bldg	90	19,639	Funded FY20
41-0004	Ice House	79	22,119	Planned FY21
03-0029	Chemistry and Metallurgy Research (CMR) Facility	74	612,786	Building still operational, Earliest Start FY27
43-0001	Health Research Laboratory (HRL)	74	105,470	Planned FY23
16-0460	Lab Bldg	74	13,825	Funded FY20
16-0280	Inspection Bldg	72	19,023	Demolished FY18
NATIONAL LABORATO	^{RY} *Includes ancillary structures			Slide 5

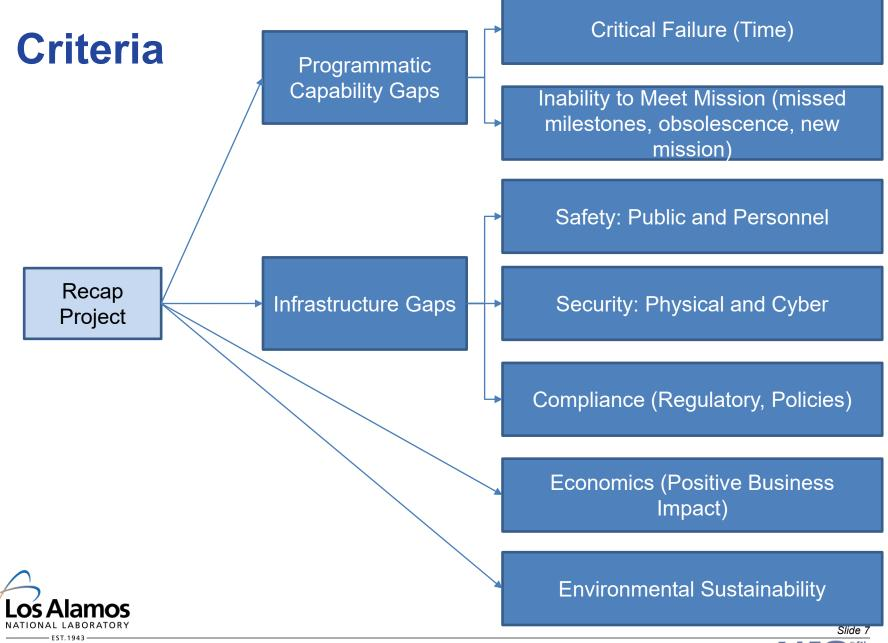


LANL Project Prioritization Methodology

- LANL implemented a new project prioritization methodology for FY22 Recap project submittals
- Multi-attribute decision analysis using Criterium Decision Plus2 software
- Rated seven criteria against twelve projects
 - Criteria includes condition and functionality assessment
 - Combined with four weighting perspectives to provide the final results
 - Results used in prioritization of Recap project submittal list









Process: Scoring Projects, Weighting Criteria, and Outcomes

						ADLE	1						
Cr	iterior	Scor	es for	NA-5	0 Reca	apitali	zatioı	n Proje	ects, G	Generi	c Nam	ies	
Criterion	Project 1	Project 2	Project 3	Project 4	Project 5	Project 6	Project 7	Project 8	Project 9	Project 10	Project 11	Project 12	Legend 7 Finest
Critical Failure	7	7	7	7	6	1	4	4	6	6	4	7	6 Exceller
Inability to Meet Mission	7	6	6	6	7	1	6	1	5	6	7	7	5 Above A
Safety	7	7	7	4	5	3	5	5	5	6	6	6	4 Avg.
Security	1	1	1	1	4	1	5	1	3	5	6	1	
Compliance	7	7	7	5	6	7	5	7	3	2	3	1	3 Below A
Economics	7	6	6	4	6	1	6	1	4	5	7	7	2 Poor
Environmental Sustainability	4	3	3	6	4	1	5	1	4	7	7	6	Unsatis.

TABLE 1

TABLE 2						
Weights of Criteria for Several Perspectives						

	Weighting Scheme					
		Weapons				
Criterion	Equal	Program	NA-50 {1}	Infrastructure		
Programmatic Capability Gaps						
1) Critical Failure	0.188	0.333	0.175	0.25		
2) Inability to Meet Mission	0.188	0.333	0.175	0.25		
Infrastructure Gaps						
3) Safety: Public and Personnel	0.125	0.111	0.117	0.24		
4) Security: Physical and Cyber	0.125	0.111	0.117	0		
5) Compliance	0.125	0.111	0.117	0.093		
6) Economics	0.125	0	0.20	0.113		
7) Environmental Sustainability	0.125	0	0.10	0.053		
Total	1.00	1.00	1.00	1.00		

TABLE 3 Project Ranks under Several Weighting Perspectives

	Weighting Scheme						
		Weapons					
Recapitalization Project	Equal	Program	NA-50	Infrastructure			
Project 11	#1	#2	#1	#6			
Project 10	#2	#4	#3	#7			
Project 5	#3	#1	#2	#5			
Project 7	#4	#7	#4	#9			
Project 1	#5	#3	#5	#1			
Project 2	#6(tie)	#5 (tie)	#6(tie)	#2 (tie)			
Project 3	#6(tie)	#5 (tie)	#6 (tie)	#2 (tie)			
Project 12	#8	#8	#8	#4			
Project 4	#9	#9	#9	#8			
Project 9	#10	#10	#10	#10			
Project 8	#11	#11	#11	#11			
Project 6	#12	#12	#12	#12			



_____ EST. 1943 _____



Other Data Applications

- Using G2 Infrastructure Planning Project list to ensure consistency with CMP and other site project lists
- Using MDI and ERM in project planning process to evaluate risk
- Using BUILDER scenario tool to identify system focused maintenance investment wedges; currently assessing HVAC and electrical

